GLENDALE 18/10 STAINLESS STEEL INSET SINK

GL9502/





Size: 950 x 508 mm

The Glendale kitchen sink features a bold drainer framed with a distinct subtle ground-edge trim which provides a unique finished look incorporating two-toned stainless steel.

- Reversible drainer
- Micro-sheenTM soft brushed finish
- Manufactured from 18/10 stainless steel
- Waste kit included
- 25 year warranty

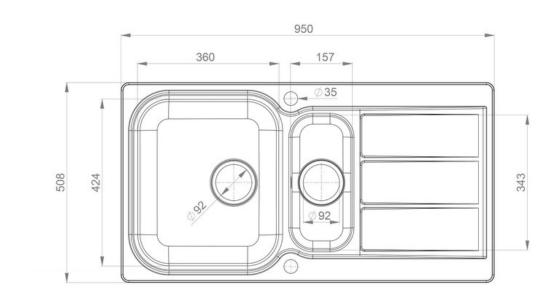
Material	18/10 Stainless Steel
Material Gauge	0.7
Material Finish Bowl	Micro-Sheen [™] Soft Brushed Finish
Material Finish Drainer	Micro-Sheen [™] Soft Brushed Finish
Drainer Position	Reversible
Overall Length (mm)	950
Overall Width (mm)	508
Main Bowl Length (mm)	360
Main Bowl Width (mm)	424
Main Bowl Depth (mm)	155
Second Bowl Length (mm)	156
Second Bowl Width (mm)	342
Second Bowl Depth (mm)	120
Tap hole Size (mm)	1 x 35
Waste Size (mm)	2 x 89
Waste Kit	Included with sink (2 x 89mm BSW & overflow kit)
Min. Base Unit (mm)	600
Cutout Size Length (mm)	930
Cutout Size Width (mm)	488
Warranty Sinks (years)	25
Product Code	GL9502/
Barcode	5015834046099

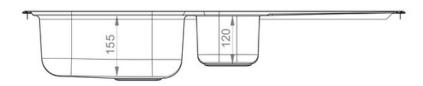
Date of download: February 18, 2024

GLENDALE 18/10 STAINLESS STEEL INSET SINK

GL9502/

Technical Drawing





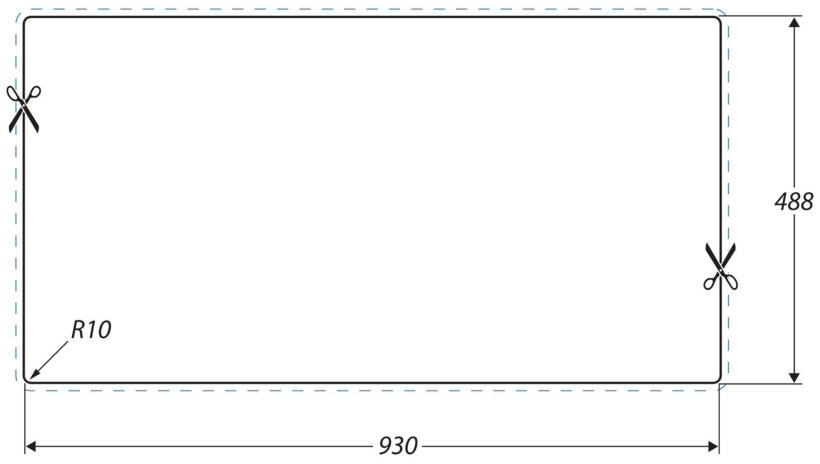
Date of download: February 18, 2024

GLENDALE 18/10 STAINLESS STEEL INSET SINK

GL9502/

Cut Out Template

Dimensions in mm. Not to scale.



Date of download: February 18, 2024